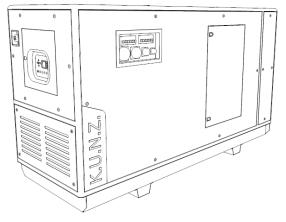
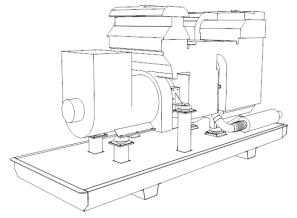


KZS600PS

Prime 610 kVA Diesel Generating Sets







Voltage	Pri	me*
voltage	kVA	kW
380-415	610	488

Standby*		Amn
kVA kW		Amp
670	536	850

Prime Rating Applicable for supplying continuous electrical power at variable load for unlimited hours. This model can supply 10% overload power for a period of 1 hour in 12 hours operation as it is defined in ISO 3046.

Applicable for supplying continuous power ar variable load in the event of a utility power failure and overload is not allowed as it is

defined in ISO 8528-3.

Standard Generator Features

- AMF, Automatic mains failure unit
- · Heavy duty type, 6 cylinder, water cooled engine
- ♦ 50°C tropical type radiator
- Starter motor

Standby Rating

- · Lead acid battery
- Charging alternator
- ♦ Battery charge redressor
- Heavy duty, brushless type alternator
- Base frame with anti-vibration units
- Industrial type silencers
- Flexible exhaust compensator
- Block water heater unit
- Control panel with digital-automatic main control module
- Fan, fan drive, charging alternator drive and all rotating parts covered
- Radiator matrix covered by metal mesh against the mechanical damages
- Fabricated and welded steel base frame
- Anti-vibration mountings
- Engine and alternator manufacturer test reports
- Factory load, performance and function tests

Optional Features

- Automatic load transfer panel
- Automatic syncronization and power sharing systems
- Soundproof canopy
- Container type enclosers
- Road trailerJob-site trailer
- Protection circuit breaker
- Air start
- · Remote type radiator
- Base fuel tank
- External type fuel tank
- Automatic fuel transfer system
- · Residential silencer

Dimensions & Weight

Open Type	Dry Weigt kg	Length mm
KZS600PS	4500	3700
Sound	Dry Weigt	Length
Attenuated	kg	mm
KZS600PS	6500	5400

Width mm	Height mm	Tank Capacity L
1600	2000	635
Width	Height	Tank Capacity
mm	mm	${f L}$
1900	2900	1184

K.U.N.Z. Handels-&Produktions GmbH

Headquarter

Oskar-von-Miller-Strasse 29 68309 Mannheim, Deutschland Tel. : +49 621 - 76 217 733 Faks: +49 621 - 76 217 734 U.K. Branch

1 Canada Square Canary Wharf, Floor 37 London, United Kingdom Tel. : +44 (0) 20 7718 0185 Faks: +44 (0) 20 7718 0001 Turkey Branch

Mansuroglu Mh. 295/2 Sk. Ege Sun Plaza A Blok No:1 K:6 D:652 Bayraklı, 35535 İzmir Telefax.: +90 232 461 66 91

Truly Global, Fully Reliable





Engine Technical Data

Manufacturer	PERKINS
Model	2806A-E18TAG1A
Type	4 cycle, water-cooled
Number of cylinders	6
Cylinder arrangement	Vertical in-line
Displacement, Liters	18,1
Bore X Stroke, mm	145 X 183
Compression Ratio	14,5:1
Combustion System	Direct injection
Aspiration	Turbocharged, air to air cooled
Rotation	Anticlockwise viewed on flywheel
Gross engine power, kWb	593
Fan Power, kWm	9
BMEP gross, bar	26,15
Combustion air flow, m3 / min	36
Exhaust gas temp.(after turbo), °C	571
Exhaust gas flow (after turbo),m3 / 1	n 104
Mean piston speed, m / s	9

Fuel System

Type of injection system	MEUI
Fuel injection pump	Combinet unit injector
Delivery/hour at 1500rev/min, Lt	413
Governor type	Electronic, governing to ISO8528
	class G2 with isochronous capb.
* Mechanically actuated electronical	ally controlled unit fuel injectors
with full authority electronic cont	rol
◆ Replaceable 'Ecoplus' fuel filter el	lements with primary filter/water
separator	
♦Fuel cooler	

Electrical System

Alternator	24 Volt with integral regulator
Starter motor (DC)	24 Volt
Starter motor power	9 kW

^{*} Electronic Control Module mounted on engine with wiring looms and sensors

Cooling System

Type	Tropical, heavy duty type	
Ambient temperature, °C	50	
Engine&Radiator coolant capacity	61	
Jacket coolant flow Liters/sec	6,1	
Cooling minimum airflow m³/min	702	
Gear driven circulating pump		
♦ Mounted belt driven pusher fan		
 Radiator supplied loose incorporating air to air charge cooler 		

^{*}System designed for ambients up to 50°C

Lubrication System

Type	Pressurized	
Capacity, Liters	55,5	
Lub oil pressure (min), bar	2	
 Wet sump with filler and disptick 		
♦ Full-flow replaceable 'Ecoplus' filter		
Oil cooler integral with filter header		

Fuel Consumption

liters per hour	%110 Load	134 L
	%100 Load	123 L
	%75 Load	90 L
	%50 Load	61 L
grams per kWh	%110 Load	201 g/kWh
	%100 Load	203 g/kWh
	%75 Load	199 g/kWh
	%50 Load	203 g/kWh

Model	Standby kW		Prime kW	
Wodel	Gross	Net	Gross	Net
2806A-E18TAG1A	593	574	540	522

K.U.N.Z. Handels-&Produktions GmbH

Headquarter

Oskar-von-Miller-Strasse 29 68309 Mannheim, Deutschland Tel. : +49 621 - 76 217 733 Faks: +49 621 - 76 217 734

<u>U.K. Branch</u> 1 Canada Square Canary Wharf, Floor 37 London, United Kingdom Tel. : +44 (0) 20 7718 0185 Faks: +44 (0) 20 7718 0001

Turkey Branch Mansuroglu Mh. 295/2 Sk. Ege Sun Plaza A Blok No:1 K:6 D:652 Bayraklı, 35535 İzmir

Telefax. : +90 232 461 66 91

[♦] Three level engine protection system





Alternator Technical Data

Manufacturer	STAMFORD
Model	HCI544E
Type	4-Poles, Rotating Field, Brushless
Standby power at rated voltage, I	«VA 665
Efficiency, %	94,5
Power factor	0.8
Phase	3
Frequency, Hz	50
Speed, Rpm	1500
Voltage, V	380/415
Excitation	Self excited
Stator windings	2/3 Pitch factor
Regulation	AVR, Auto Voltage Regulator
Voltage Regulator	SX440
Voltage Regulation, %	± 1
R.F.I Suppression	BS EN 61000-6-2,BS EN 61000-6-4
	VDE0875G, VDE 0875N
Waveform distortion	No Load <1.5% Non distorting balance
Rotor	Dynamic balanced
Overspeed, Rpm	2250
Short circuit current	< 300%
TIF	Less than 50
Insultion class	Н
Construction	Single bearing, direct coupled
Coupling	Flexible
Stator winding	Double layer concentric
Connection	WYE
Protection class	IP23
Cooling air volume,m3 / sec	1,035

Winding&Electrical Performance

All generator stators are wound to 2/3 pitch. This eliminates triplen harmonics on the voltage waveform and is found to be the optimum design for trouble-free supply of non-linear loads. The 2/3 pitch design avoid sexcessive neutral currents sometimes seen with higher winding pitches, when in parallel with the mains. A fully connected damper winding reduces oscillations during paralelling. This winding, with the 2/3 pitch and carefully selected pole and tooth designs, ensures very low waveform distortion.

Quaility Assurance

Generators are manufactured using production procedures having a quality assurance level to BS EN ISO 9001.

Optional Equipment

Optional Permanent Magnet Generator (PMG) provides an isolated	
power supply to the excitation control system	

- Anti Condensation Heaters
- Air Filters
- * Temperature Indication RTD's
- Winding Protection Thermistors
- Quadrature Droop kit for Parallel Operation
- SX421 AVR with 3 Phase Sensing and improved Regulation 0.5%
- *MX341 (PMG) 1% Regulation with 2 Phase Sensing
- *MX321 (PMG) with 3 Phase Sensing and improved Regulation 0.5%

Terminals&Terminal Box

Standard generators feature a main stator with 6 ends brought out to the terminals, which are mounted on the frame at the non-drive end of the generator. A sheet steel terminal box contains the AVR and ced provides ample space for the customers wiring and gland arrangements. It has removable panels for easy access.

Shaft&Keys

All generator rotors are dynamically balanced to better than BS6861 :Part 1 Grade 2.5 for minimum vibration in operation. Two bearing generators are balanced with a half key.

Insulation / Impregnation

The insulation system is class 'H'

All wound components are impregnated with materials and processes designed specifically to provide the high build required for static windings and the high mechanical strength required for rotating components.

Standards

Newage Stamford industrial generators meet the requirements of BS EN 60034 and the relevent section of other international standards such as BS5000, VDE0530, NEMA MG1-32, IEC34, CSA C22.2-100, AS1359 Other standards and certifications can be considered on request

Model	Standby		Prime	
Wodel	kVA	kW	kVA	kW
HCI544E	665	532	610	488

K.U.N.Z. Handels-&Produktions GmbH

Headquarter

Oskar-von-Miller-Strasse 29 68309 Mannheim, Deutschland Tel.: +49 621 - 76 217 733 Faks: +49 621 - 76 217 734

U.K. Branch

1 Canada Square Canary Wharf, Floor 37 London, United Kingdom Tel.: +44 (0) 20 7718 0185 Faks: +44 (0) 20 7718 0001

Turkey Branch

Mansuroglu Mh. 295/2 Sk. Ege Sun Plaza A Blok No:1 K:6 D:652 Bayraklı, 35535 İzmir Telefax. : +90 232 461 66 91

Truly Global, Fully Reliable





Deepsea 7320 Control System Description

- Deepsea 7320 is an Auto Mains(Utility) Failure Control module.
- ♦ The module is used to monitor a mains supply and automaticlly start a standby generator set.
- The module can also monitor an extensive number of engine parameters and it can display warnings, shutdown and engine status information on the back-lit LCD screen, illuminated LEDs, remote PC and via SMS text alerts.
- \diamond Selected timers and alarms can be altered by the user from the front panel.
- \diamond Alterations to the system are made using the 810 interface and a PC and it also provides real time diagnostic facilities

Specification DC SUPPLY

Continuous Voltage Rating: 8 V to 35 V

Maximum Operating Current: 340 mA at 12 V, 160 mA at 24 V Maximum Standby Current: 160 mA at 12 V, 80 mA at 24 V

Charge Fail/Excitation Range: 0 V to 35 V

MAINS(UTILITY) & GENERATOR

Voltage Range: 15 V - 333 V AC (L-N)
Frequency Range: 3,5 Hz to 75 Hz

OUTPUTS

Output A (Fuel): 15 A DC at supply voltage
Output B (Start): 15 A DC at supply voltage
Output C & D : 8 A 250 V (Volt free)

Input Functions display on LCD

Generator power factor

Generator Volts	Volts L1-N, L2-N, L3-N
Generator Volts	Volts L1-L2, L2-L3, L3-L1
Generator Amps	Amps L1, L2, L3
Generator Frequency	Hz
Mains Volts	Volts L1-N, L2-N, L3-N
Mains Volts	Volts L1-L2, L2-L3, L3-L1
Mains Frequency	Hz
Engine Speed	RPM
Plant Battery Volts	Volts
Engine Hours Run	Hour
Generator total power	kVA L1, L2, L3,total
Congrator total power	k\/\/ 1 2 3 total

Cosφ L1, L2, L3,total

Features

4-Line back-lit LCD text display and five key menu navigation

LED and LCD alarm indication

9 configurable inputs and 8 configurable outputs Configurable timers, alarms and event log (250)

Fuel usage monitor and low fuel alarms

Charge alternator failure alarm

Manual speed and manual fuel pump control

Engine exerciser and "Protections disabled" feature

kW overload protection

Power monitoring (kW, h, kV Ar, kv A h, kV Ar h)

Load switching (load shedding and dummy load outputs)

Automatic load transfer and unbalanced load protection

Independent Earth Fault trip

Support for up to three remote display units and USB connectivity

Configurable display languages Remote SCADA monitoring

User selectable RS232 and RS485 communications

SMS messaging (external modem required)

Additional display screens to help with modem diagnostics

Alarm Channels

Under/over generator voltage
Over-current
Under/over generator frequency
Under/over speed
Charge fail
Emergency stop
Low oil pressure
High engine temperature
Fail to start
Low/high DC battery voltage
Reverse power
Generator phase rotation error
Generator short-circuit protection
Loss of speed sensing signal
Mains out of limits

Optional Input Functions

Engine Oil pressure	kPa
Fuel level	%
Engine Temperature	°C

K.U.N.Z. Handels-&Produktions GmbH

<u>Headquarter</u>

Oskar-von-Miller-Strasse 29 68309 Mannheim, Deutschland Tel.: +49 621 - 76 217 733 Faks: +49 621 - 76 217 734

U.K. Branch

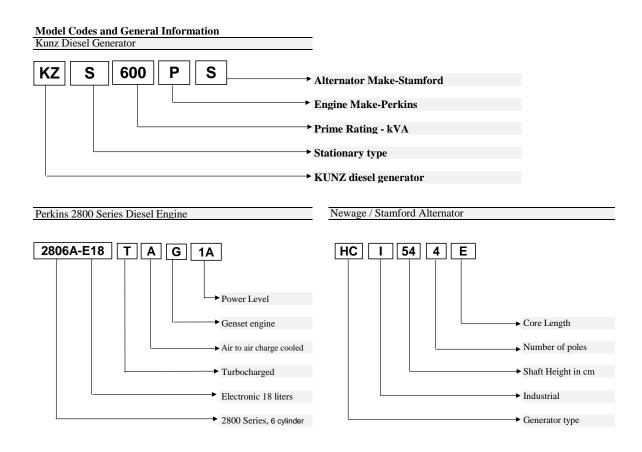
1 Canada Square Canary Wharf, Floor 37 London, United Kingdom Tel.:+44 (0) 20 7718 0185 Faks:+44 (0) 20 7718 0001

Turkey Branch

Mansuroglu Mh. 295/2 Sk. Ege Sun Plaza A Blok No:1 K:6 D:652 Bayraklı, 35535 İzmir Telefax. : +90 232 461 66 91

Truly Global, Hully Reliable





K.U.N.Z. Handels-&Produktions GmbH

<u>Headquarter</u> Oskar-von-Miller-Strasse 29 68309 Mannheim, Deutschland Tel. : +49 621 - 76 217 733 Faks: +49 621 - 76 217 734

<u>U.K. Branch</u> 1 Canada Square Canary Wharf, Floor 37 London, United Kingdom Tel. : +44 (0) 20 7718 0185

Faks: +44 (0) 20 7718 0001

<u>Turkev Branch</u> Mansuroglu Mh. 295/2 Sk. Ege Sun Plaza A Blok No:1 K:6 D:652 Bayraklı, 35535 İzmir

Telefax. : +90 232 461 66 91

Truly Global, Fully Reliable